

rspb.royalsocietypublishing.org

Research



Cite this article: Hembry DH, Kawakita A, Gurr NE, Schmaedick MA, Baldwin BG, Gillespie RG. 2013 Non-congruent colonizations and diversification in a coevolving pollination mutualism on oceanic islands. Proc R Soc B 280: 20130361.

http://dx.doi.org/10.1098/rspb.2013.0361

Received: 12 February 2013 Accepted: 11 April 2013

Subject Areas:

evolution, taxonomy and systematics, ecology

Keywords:

Phyllantheae, *Epicephala*, coevolution, southeastern Polynesia, specialized pollination mutualism, diversification

Author for correspondence:

David H. Hembry

e-mail: hembry@ecology.kyoto-u.ac.jp

[†]Present address: Center for Ecological Research, Kyoto University, 2-509-3 Hirano, Otsu, Shiga 520—2113, Japan.

Electronic supplementary material is available at http://dx.doi.org/10.1098/rspb.2013.0361 or via http://rspb.royalsocietypublishing.org.



Non-congruent colonizations and diversification in a coevolving pollination mutualism on oceanic islands

David H. Hembry^{1,3,†}, Atsushi Kawakita³, Neil E. Gurr⁴, Mark A. Schmaedick⁴, Bruce G. Baldwin² and Rosemary G. Gillespie¹

¹Department of Environmental Science, Policy, and Management, and ²Jepson Herbarium and Department of Integrative Biology, University of California, Berkeley, CA 94720, USA

A challenge for coevolutionary theory is how different types of interaction influence the diversification of coevolving clades. Reciprocal specialization is characteristic of certain coevolving, mutualistic interactions, but whether this specialization seen in ecological time constrains changes in patterns of interaction over evolutionary time remains unclear. Here, we examine the co-radiation of Glochidion trees (Phyllanthaceae: Phyllanthus s. l.) and pollinating, seed-predatory Epicephala moths (Lepidoptera: Gracillariidae) on young (mostly later than 5 Ma) oceanic islands in southeastern Polynesia. Epicephala are the sole known pollinators of *Glochidion* trees, and show extreme reciprocal specialization in continental Asia. We find that Glochidion and Epicephala diversified across these islands through repeated, non-congruent colonizations, and that one recently colonizing Epicephala lineage has spread across 12 host species in three archipelagos in less than 1 Myr. These results indicate that reciprocal specialization and coadaptation do not prevent dramatic changes in associations between intimately associated taxa over short evolutionary time scales. Not only are these host associations more dynamic than previously recognized, but these changes in patterns of interaction may play an important role in the diversification of coevolving taxa.

1. Introduction

Coevolution, or reciprocal evolutionary change driven by selection between multiple taxa, is widely invoked as a force promoting the diversification of life on Earth [1–5]. Over the past two decades, the geographical mosaic theory of coevolution [4,6] has led to great advances in understanding the importance and mechanisms of coevolutionary diversification among populations [4,7–9]. However, studies conflict on coevolution's importance in diversification at higher taxonomic levels [5,10–15], and suggest a range of mechanisms [1,3,12,15–18]. Although the mechanisms and role of coevolution in promoting diversification among antagonists and competitors are relatively clear [1,3,4,10,11], evidence is mixed as to the role of coevolution in the diversification of mutualistic lineages [5,19–21]. Few studies have examined by what mechanisms coevolving mutualistic clades diversify and concurrently assemble themselves into patterns of interaction (but see [15,21]).

Some major study systems in the field of coevolution and diversification have been obligate pollinating seed-predation mutualisms (or brood pollination mutualisms) between insects and angiosperms, such as the fig/fig wasp [22], yucca/yucca moth [23], leafflower/leafflower moth (Phyllantheae/ *Epicephala*) [24] and senita cactus/senita moth [25] mutualisms. Focus on these associations is primarily because the pollinators partially control gene flow in their hosts [6], reciprocal coadaptations indicate that coevolutionary selection occurs [22–24] and high species diversity is often evident [22–24]. In these mutualisms, specialized insects pollinate flowers of their hosts, but

³Center for Ecological Research, Kyoto University, Otsu, Shiga 520-2113, Japan

⁴Land Grant Program, American Samoa Community College, Pago Pago, AS 96799, USA

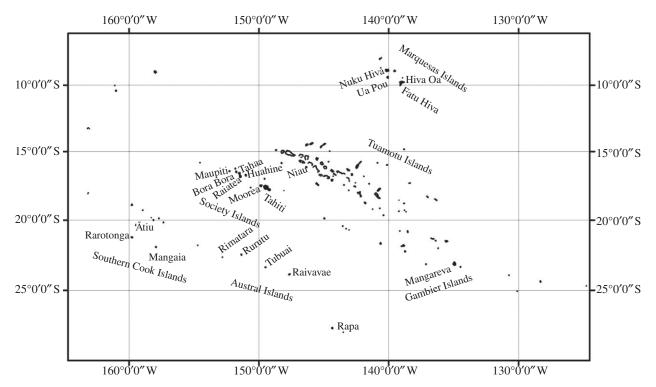


Figure 1. Southeastern Polynesia. Archipelagos and islands mentioned in the text are indicated.

oviposit in the inflorescences such that their larvae consume a subset of the hosts' seeds. Importantly, these interactions show high reciprocal specialization, in which each plant species interacts with one or a few insect species locally, and vice versa [22-24].

Despite great interest in pollinating seed-predation mutualisms, little is known about the mechanisms by which they speciate and diversify, with the exception of yuccas and yucca moths [12,13,15,17]. It is known that large-scale phylogenies of plants and their pollinators are topologically more congruent than would be expected by chance [15,24,26] (with exact congruence limited to some cases of species pairs [17]), and that extreme reciprocal specialization exists between host and pollinator at fine taxonomic scales. The common interpretation is that cospeciation or tracking of hosts by pollinators is predominant, but that, to some degree, host-shifts must occur in the diversification of pollinators. However, diversification of these systems at fine scales has hardly been examined, in part owing to the high diversity of some groups (e.g. figs, leafflowers; but see [15]). It is not known whether the factors that promote high reciprocal specialization in these mutualisms (which may include coevolutionary selection [27], ancestral specialization [6] or pollinator-pollinator competition [28]) additionally constrain diversification and changes in the patterns of interaction over evolutionary time scales. These factors might constrain taxa to cospeciate (or phylogenetically track one another) over short evolutionary time scales, with host-shifts being rare events. Alternatively, these factors might not prevent patterns of interaction among taxa from changing and reforming dynamically over short evolutionary time scales, in a manner similar to that seen in other interactions that are considered less specialized [4]. Both of the above processes would produce similar cophylogenetic and specialization patterns at large scales, but have very different implications for how diversification occurs in these coevolving mutualisms. To distinguish between these hypotheses, a system is needed that can serve as a proxy for the early

stages of diversification, and whose history of co-association can be reconstructed in fine detail to determine whether changes in the patterns of interaction are constrained over short evolutionary time scales, or are more dynamic.

Such a system exists in the co-radiation of leafflower trees (Phyllanthaceae: Phyllantheae: Phyllanthus s. l. [Glochidion]) and leafflower moths (Lepidoptera: Gracillariidae: Epicephala) [24,29] on oceanic islands in southeastern Polynesia. The genus Glochidion sensu lato (hereafter, Glochidion) is the beststudied clade of leafflowers [26,29-31], with approximately 300 species described from tropical Asia, Australasia and the Pacific islands [32]. Epicephala includes the sole known pollinators of Glochidion; female Epicephala actively pollinate Glochidion flowers and then oviposit into the floral ovaries, where the larvae consume a subset of the developing seeds [29]. Species specificity is very high and mediated by floral odour [30,31]. The biological intimacy of the mutualism [24], co-adapted traits of the associates [24,31], mutual dependency of the two clades for their life cycles [24,29,33] and convergent evolution of Glochidion floral morphology with that of other Epicephalapollinated leafflowers [34] all indicate that Glochidion and Epicephala have coevolved, but do not indicate how they diversified or how their patterns of interaction have changed over time. Previous analyses have found that phylogenies of Glochidion and its clade of Epicephala on continents and west Pacific islands are significantly but not exactly congruent [26], and in one case two distantly related Epicephala species coexist sympatrically on one Glochidion host species [30].

We examine the co-radiation of 24 described species of Glochidion and their Epicephala pollinators in southeastern Polynesia (Cook Islands, French Polynesia and Pitcairn Islands; electronic supplementary material, figure S1) [33,35-37], which is likely to represent a recent, in situ radiation resulting from a limited number of colonization events. The high islands of southeastern Polynesia comprise a series of archipelagos (the southern Cook, Society, Austral, Tuamotu, Marquesas, Gambier and Pitcairn islands; figure 1), all of which were formed by midplate volcanoes under the Pacific plate [38]. With the exception of the Miocene-age northern Austral and Gambier islands, these islands were either formed or subaerially uplifted during the Pliocene and Pleistocene (since 5 Ma [39]). Glochidion species in this region are endemic to single archipelagos (with two exceptions [40]), show great diversity in floral morphology [36] and are one of the largest endemic plant radiations [41]. These factors suggest that diversification of Glochidion and Epicephala in southeastern Polynesia has occurred over very recent evolutionary time scales.

Glochidion and Epicephala in southeastern Polynesia represent a specialized insect-plant mutualism that has co-radiated across oceanic islands. This system provides an opportunity to examine the patterns of diversification between coevolving clades in fine detail and ask whether over short evolutionary time scales these plants and insects have been constrained to co-diversify in a cophylogenetic pattern (with host-shifts being rare), or if patterns of interaction have changed dynamically over time as the clades co-diversified. Our hypothesis, based on past findings of cospeciation and reciprocal specialization [26,30,31], is that Glochidion and Epicephala have each colonized this region once, and diversified in situ in a manner producing phylogenetic congruence, without changes in the patterns of interaction. Alternatively, Glochidion and Epicephala may have colonized this region multiple times and non-congruently, and in their diversification they may have undergone changes in the patterns of interaction via host-shifts or other mechanisms. To test these rival hypotheses, we specifically ask (i) how many times Glochidion and Epicephala have each colonized southeastern Polynesia, (ii) whether they show phylogenetic congruence in this region, and (iii) whether detailed taxon sampling shows evidence for cospeciation, sorting (duplication followed by differential extinction) or host-shifts in their codiversification.

2. Material and methods

(a) Sampling

We collected specimens of 22 (of 24) species of Glochidion from 21 islands in the Cook Islands and French Polynesia for a total of 35 operational taxonomic units (one sample per species per island), plus 60 additional Glochidion taxa from American Samoa, Wallis, Fiji, New Caledonia, Australia and Asia (see the electronic supplementary material, table S1). From the same Glochidion trees in southeastern Polynesia, we collected 32 Epicephala specimens (one per host species per island) plus an additional 46 Epicephala specimens from Glochidion in American Samoa, Fiji, New Caledonia, Australia and Asia (see the electronic supplementary material, table S1). Both datasets included data from previous studies [26,30]. See electronic supplementary material for additional detail.

(b) Molecular phylogenetic methods

We Sanger-sequenced 1500 bp of nuclear ribosomal DNA (ITS, ETS) and 700 bp of chloroplast (matK-trnK) DNA for Glochidion, and 500 bp of mitochondrial (COI) and 1500 bp of nuclear (ArgK, EF1-α) DNA for Epicephala, using primers and methods from previous studies [26,34,42-44] (see electronic supplementary material). GenBank accession numbers are KC912861-KC913192.

(c) Phylogenetic analysis

Sequence data were edited in Sequencher (Gene Codes Corporation, Ann Arbor, MI) and aligned using MUSCLE [45]. We conducted phylogenetic analyses of both datasets using likelihood implemented in RAxML-HPC2 [46,47] on CIPRES [48] and Bayesian inference implemented in MRBAYES v. 3.1 [49]. The outgroup was Breynia distica (Phyllanthaceae) for the Glochidion analyses, and the undescribed Epicephala species from Phyllanthus amarus for the Epicephala analyses, following earlier findings [34]. See electronic supplementary material for additional detail.

(d) Divergence time estimation

We estimated ages of southeastern Polynesian clades of both taxa in BEAST v. 1.7 [50], using a lognormal relaxed clock [51] on CIPRES [48]. Available time-calibration points were limited. For Glochidion, we used two Glochidion fossils from the Miocene of India [52,53] and the age of Rapa (4.8 Ma) [39]. For Epicephala, we used a secondary calibration from previous divergence time estimates [34] and the age of the Marquesas Archipelago [38,39]. The Epicephala dataset was pruned for species-level sampling. See electronic supplementary material for additional information.

(e) Biogeography

We used Bayes factor comparisons in MRBAYES v. 3.2 [49] as well as Shimodaira-Hasegawa tests [54] in the package phangorn [55] implemented in R [56] to statistically test for the observed polyphyly of southeastern Polynesian Glochidion and Epicephala, respectively. Both analyses used the results of Bayesian inferences in which southeastern Polynesian taxa were constrained to be monophyletic and to not be monophyletic (see the electronic supplementary material). Additionally, we conducted ancestral state reconstructions of biogeography on a posterior distribution of trees from the unconstrained Bayesian analyses using BAYESTRAITS [57] (see electronic supplementary material).

(f) Cophylogenetic analysis

We used the method ParaFit [58] implemented in the package ape [59] in R [56] to test the hypothesis that Glochidion and Epicephala have codiversified in a manner producing phylogenetic congruence both globally and within southeastern Polynesia. Analyses were conducted using both posterior distributions of trees from the Bayesian phylogenetic analysis and Bayesian consensus trees (see the electronic supplementary material).

(g) *Glochidion* taxonomy

Glochidion has been estimated to be monophyletic within a paraphyletic Phyllanthus sensu lato [34]; accordingly, many Glochidion species have recently been treated in Phyllanthus [40], and we use these names where they exist (see the electronic supplementary material, appendix).

(h) *Epicephala* taxonomy

Taxonomy of Epicephala species is primarily based on the morphology of male genitalia [60]. We dissected genitalia of the male southeastern Polynesian Epicephala (all of which were endemic [33] and, with one exception [61], undescribed) to determine whether morphology was consistent with the patterns revealed by molecular phylogenetic analysis.

3. Results

(a) Phylogeny of *Glochidion*

Bayesian phylogenetic analyses resolved that southeastern Polynesian members of Glochidion fall into two clades (figure 2), both of which are deeply nested within an Asian-Australasian grade of taxa. Maximum-likelihood analyses do not conflict

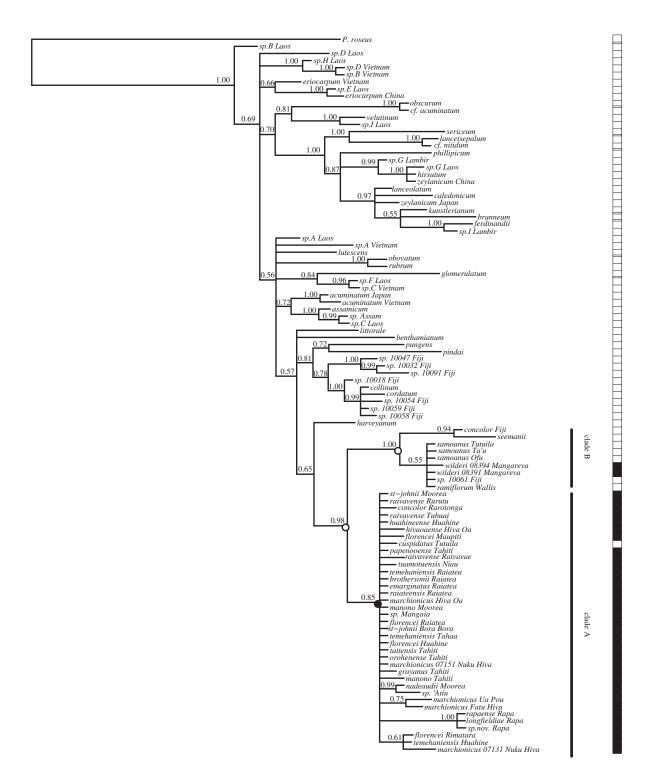


Figure 2. Bayesian consensus tree for Glochidion globally. Outgroup Breynia distica pruned. Node labels represent posterior probabilities. Tip labels refer to specific epithets of Glochidion species. Coloured boxes and circles represent present-day distributions and BAYESTRAITS biogeographic reconstructions (black: southeastern Polynesia; white: not southeastern Polynesia). See electronic supplementary material, table S1 for specimen information.

with the Bayesian inference tree but show less supported resolution within Glochidion (see the electronic supplementary material, figure S4); all further analyses use the Bayesian consensus tree. All taxa sampled from the Cook, Society, Austral, Marquesas and Tuamotu archipelagos fall into a single clade (clade A), along with one taxon from Samoa (Phyllanthus cuspidatus). Resolution within clade A is poor, although a clade was found uniting the three taxa from Rapa. The remaining southeastern Polynesian species, Phyllanthus wilderi from Mangareva (Gambiers), is more closely related to taxa from Samoa, Wallis and Fiji (clade B). This grouping is biogeographically unusual because Samoa and Mangareva are nearly 4000 km apart, but is supported by two specimens of P. wilderi from different sites on Mangareva.

(b) Phylogeny of *Epicephala*

Both Bayesian and maximum-likelihood analyses resolved that Epicephala from southeastern Polynesia fall into two clades (figure 3; electronic supplementary material, figure S5). The first, clade Y, is distributed across multiple archipelagos (Cook, Society, Rapa, Tuamotu and Marquesas) and has diversified into a number of subclades, each of which appears

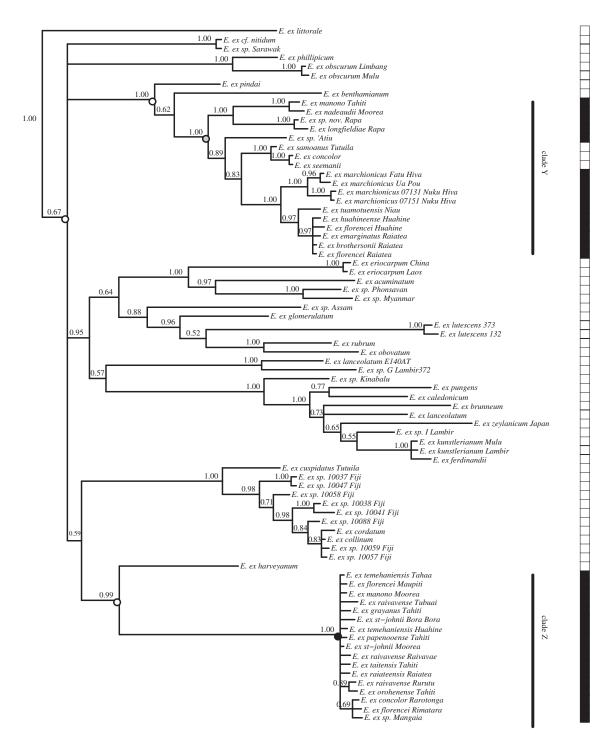


Figure 3. Bayesian consensus tree for the Epicephala clade associated with Glochidion globally. Outgroups (Epicephala from Phyllanthus amarus and P. marojejiensis, which are not members of the Glochidion-associated clade [41]) pruned. Node labels represent posterior probabilities. Tip labels refer to the specific epithets of host Glochidion. Coloured boxes and circles represent present-day distributions and BAYESTRAITS biogeographic reconstructions (black: southeastern Polynesia; white: not southeastern Polynesia; grey: biogeographic reconstruction equivocal). See electronic Supplementary material, table S1 for specimen information.

geographically restricted to a single island or archipelago. The second, clade Z, is distributed across the Cook, Society and northern Austral archipelagos. Clade Y appears to contain Epicephala from Samoa and Fiji, but this pattern of being nested within clade Y (as opposed to being sister to the southeastern Polynesian taxa) is seen only in the COI and the combined analyses, and not in the individual nuclear-gene datasets (see the electronic supplementary material, figures S6-S8).

(c) Molecular dating

The mean age of clade A was estimated at 9.5-9.8 Ma (5.5-13.3 Ma) and that of clade B at 3.8-4.0 Ma (1.6-6.8 Ma). Hardly any of the presently subaerial high islands in southeastern Polynesia existed by 9.5 Ma, and very few by 5.5 Ma. Those present by 9.5 Ma would have been Tubuai (and possibly Rurutu; Australs), and potentially Moruroa and Fangataufa (Tuamotus; Hereheretue-Mangareva-Pitcairn alignment), which are now atolls [39]. By contrast, the age of Epicephala clade Y was estimated to be 3.1 Ma (1.7-4.5 Ma), and that of clade Z to be 0.41 Ma (0.08-0.81 Ma). Although these age estimates are not without error, the ten-fold difference in mean estimates for the roots of clades Y and Z does suggest that clade Z colonized southeastern Polynesia more recently than clade Y. All distributions of divergence time estimates for southeastern Polynesian Epicephala are younger than the majority of

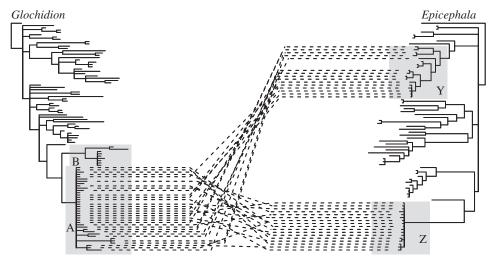


Figure 4. Cophylogenetic patterns between southeastern Polynesian Glochidion and Epicephala. Clades mentioned in text indicated. Dashed lines represent associations between southeastern Polynesian taxa; associations between other taxa omitted for clarity.

extant high island chains (Society, Marquesas, Austral and Gambier [39]) and the Glochidion clade A estimates. Because Bayesian divergence time estimation is very sensitive to root calibrations and the amount of sequence variation across Asia-Pacific Glochidion in this dataset is very low, better calibration points and larger datasets are required for rigorous inference of the absolute timing of their history of association. See electronic supplementary material for additional detail.

(d) Phylogenetic congruence

Southeastern Polynesian Glochidion and Epicephala lack phylogenetic congruence. Southeastern Polynesian members of Glochidion (excluding those from Mangareva) fall into a single clade, whereas the Epicephala associated with them fall into two distantly related clades (figure 4). This polyphyly of southeastern Polynesian Epicephala is statistically supported both by the number of significantly supported nodes separating the two Epicephala clades in the Bayesian phylogenetic analysis, as well as by Bayes factor and Shimodaira-Hasegawa tests (below).

ParaFit cospeciation analyses using trees randomly sampled from Bayesian posterior distributions support phylogenetic congruence for Glochidion and their Epicephala globally (throughout the Asia-Pacific region; p-values centred on p = 0.017, Shapiro-Wilk normality test, W = 0.8656, $p_W < 0.001$) and excluding southeastern Polynesian taxa (Asia, Australia and the west Pacific; centred on p = 0.018, W = 0.8504, $p_W <$ 0.001), but not within southeastern Polynesia (centred on p =0.700, W = 0.9573, $p_W < 0.001$). These results are robust to the collapse of minimally monophyletic southeastern Polynesian Epicephala subclades into single terminals (global analysis: centred on p = 0.013, W = 0.8769, $p_W < 0.001$; southeastern Polynesia: centred on p = 0.58, W = 0.9677, $p_W < 0.001$). Para-Fit analyses using Bayesian consensus trees obtain consistent results (see the electronic supplementary material).

(e) Statistical tests of biogeographic patterns

Both Bayes factor comparisons (see the electronic supplementary material, tables S2 and S3) and Shimodaira-Hasegawa tests (Glochidion: p = 0.029; Epicephala: p < 0.0001) support the polyphyly of southeastern Polynesian Glochidion and southeastern Polynesian Epicephala observed in the unconstrained Bayesian consensus trees. Biogeographic reconstructions in BAYESTRAITS suggest that the most recent common ancestor (MRCA) of Glochidion clade A was found in southeastern Polynesia, whereas the MRCA of clade B, and the common ancestor of clades A and B were found elsewhere (figure 2; electronic supplementary material, table S4), supporting the hypothesis that Glochidion colonized this region twice. The MRCA of Epicephala clade Z is strongly supported as present in southeastern Polynesia, whereas the MRCA of Epicephala clade Y (which contains southeastern Polynesian, Samoan and Fijian taxa) is reconstructed equivocally (figure 3; electronic supplementary material, table S5). The MRCA of clades Y and Z, as well as the MRCAs of clades Y and Z with each of their respective sister groups from the Bayesian consensus tree (clade Y with the Epicephala from Glochidion benthamianum and Glochidion pindai; clade Z with the Epicephala from Glochidion harveyanum) are strongly supported as found outside southeastern Polynesia. Taken together, these results suggest that Epicephala colonized southeastern Polynesia at least twice.

(f) Genital morphology and *Epicephala* taxonomy

The groupings of *Epicephala* obtained via molecular phylogenetic analysis are supported by male genital morphology. In particular, clade Z is a single morphospecies within the Society and northern Austral archipelagos. Each geographically restricted subclade within clade Y is morphologically distinct.

4. Discussion

(a) Multiple colonizations of southeastern Polynesia

This study finds that Glochidion and Epicephala have each colonized southeastern Polynesia multiple times independently (figures 2 and 3). Glochidion trees in most of the region (Cook, Austral, Society, Tuamotu and Marquesas archipelagos) appear to result from a single colonization, whereas Glochidion from the Gambier Archipelago (Mangareva) appears to result from a separate colonization. Likewise, Epicephala moths in southeastern Polynesia fall into two clades, one of which is distributed throughout the entire region (Cook, Austral, Society, Tuamotu and Marquesas archipelagos) and another of which is distributed across the western part of this region (Cook, Austral and Society archipelagos). Glochidion

and Epicephala are thus additional examples of organisms that have repeatedly colonized southeastern Polynesia [62-65]. We find that four islands in the Society archipelago (Raiatea, Huahine, Moorea and Tahiti) have been colonized twice each by Epicephala; few repeated colonizations of the same island are known in the southeastern Polynesian biota (but see [64]). Independent colonizations of the same island by distantly related Epicephala lineages are also seen in this study on Tutuila (American Samoa) and Viti Levu (Fiji), suggesting that this may be a general pattern in the diversification of Epicephala in the Pacific. The grouping of Phyllanthus cuspidatus from Samoa with the southeastern Polynesian Glochidion and the nesting of several Fiji and Samoa Epicephala within clade Y may represent 'back-colonizations' of the west Pacific from southeastern Polynesia.

Phyllanthus wilderi from the Gambier archipelago (Mangareva) appears more closely related to several taxa from Samoa, Wallis and Fiji, at least 4000 km distant, than to the remainder of southeastern Polynesian Glochidion. Although this is an unusual biogeographic association, the Gambiers are old (at least 5.7 Ma [66]) and distant from the nearest high islands to the west (1000 km from Rapa, 1500 km from the Marquesas); analogous long-distance sister relationships are known in Pacific plants [67]; and most of the diversity of western Polynesian Glochidion is missing from this analysis. Like the rest of the Mangarevan flora, P. wilderi is extremely rare due to human impacts [68], and Epicephala were not collected from this species; however, photographs of mature P. wilderi fruit with exit holes and only a fraction of the seed set consumed suggest these moths persist on trees on the cliffs of Mangareva (J.-F. Butaud 2012, personal communication). Biogeographic affinities of the Gambiers biota are poorly known (but see [63]).

Three further inferences can be made about the biogeographic history of Glochidion and Epicephala within southeastern Polynesia. Although Glochidion clade A is a polytomy, a common pattern in island plant radiations [69], the three Glochidion species from the old, isolated island of Rapa form a clade with strong support (1.0; figure 2). Epicephala clade Y has differentiated into a set of morphologically and phylogenetically distinguishable subclades, each of which appears geographically restricted to one island or a group of adjacent islands. By contrast, clade Z shows no statistically supported substructure across three archipelagos. The presence of geographical structure in Epicephala clade Y is consistent with a role for geographical isolation in the diversification of this clade, similar to findings from similar mutualisms [15,17,70].

These biogeographic patterns are unlikely to result from human-mediated dispersal. Evidence is lacking of the use, cultivation or transport of Glochidion in the southeastern Polynesian linguistic and ethnobotanical literature [71-77], and the patterns of distribution and endemism of Glochidion and Epicephala taxa are inconsistent with human patterns of migration into and within southeastern Polynesia (see the electronic supplementary material).

(b) Phylogenetic incongruence over short time scales

Reciprocal coadaptation, biogeographic isolation and competitive exclusion between pollinator lineages might be expected to constrain patterns of diversification between Glochidion and Epicephala so that they cospeciate or phylogenetically track over short evolutionary time scales. However, we find fundamental incongruence between the phylogenetic histories of

these plants and pollinators over a timespan of less than 5 Myr, indicating that despite these potential constraints, patterns of interaction are dynamic and can shift rapidly over several million years as these clades diversify. Not only did clade Z shift onto a new host when it colonized southeastern Polynesia, but it subsequently rapidly shifted onto at least 11 other host species on 12 other islands. Whatever factors promote reciprocal specialization in this mutualism in continental regions [30] and geographic isolation on different islands do not prevent rapid changes in the patterns of association between Glochidion and Epicephala as they diversify on young oceanic archipelagos. Such dramatic phylogenetic incongruence at fine scales has not previously been demonstrated in pollinating seed-predation mutualisms.

However, this and a previous study [26] find evidence of phylogenetic congruence between Glochidion and Epicephala both globally (despite the presence of southeastern Polynesian taxa) and within the Asia and west Pacific region (excluding southeastern Polynesia). Thus, it is possible that at a fine scale, closely related species of Glochidion and their Epicephala pollinators diversify in a manner that results in phylogenetic incongruence, but that still produces some detectable congruence at larger phylogenetic scales. Similar patterns are apparent in fig wasps [16,22,27,78] and yucca moths [16]. These results underscore that we should not necessarily expect coevolving clades undergoing diversification to show phylogenetic congruence, even in highly specialized mutualisms [4,79] (but see [80]).

(c) Evidence for rapid and widespread host-shifts in diversification

This study finds that rapid and widespread host-shifts may be an important factor in the diversification of Glochidion and Epicephala over short evolutionary time scales. Phylogenetic incongruence between mutualists can be explained by several processes: limitations of phylogenetic inference, duplication followed by differential extinction (lineage sorting), host-shifts and failure-to-diverge events [81]. Distinguishing among these processes has proved difficult. By examining recently diversified clades with extensive sampling, this study finds evidence for host-shifts (and probably also failure-to-diverge events) in the diversification of Epicephala and Glochidion. These results also indicate, more importantly, that a pollinator lineage (Epicephala clade Z) can shift onto many species of hosts (12 Glochidion species) over a wide geographical area (13 islands in three archipelagos) in a short period of time (approx. less than 1 Ma). Clade Z is unlikely to be a non-pollinating 'cheater' taxon because clade Z has been observed pollinating [33] (D.H.H. 2011-2012, unpublished data) and because females possess pollen-carrying proboscis hairs, unlike other Epicephala lineages which have lost pollination behaviour [34]. Host-shifts have previously been postulated as a mechanism explaining phylogenetic incongruence between Glochidion and Epicephala [26,30]. It is likely that similar rapid host-shifts occur in this mutualism on continents as well, but are harder to detect than in this case because of the difficulty of comprehensively sampling from a wide geographical area.

The evolutionary consequences of host-shifts in specialized pollination mutualisms are not clear [28]. Multiple pollinator species may stably coexist on one host. Alternatively, competition between two pollinators may result in displacement of one species, or divergence in the plant may be accompanied by coevolution with different pollinators. Local coexistence of two distantly related Epicephala species on a single leafflower species has been reported in Asia [30,82]. Because host-shifts may potentially be a mechanism of diversification mediated by coevolution, data on their frequency, ecology and selective consequences in this and similar systems may reveal much about how coevolving clades diversify.

(d) Comparison of leafflowers with yuccas and figs

These results provide illuminating comparisons with what is known of how diversification occurs in the yucca/yucca moth and fig/fig wasp mutualisms. Nearly complete extant taxon sampling of yuccas and yucca moths suggests the moth clade Tegeticula has largely tracked the phylogeny of its Yucca hosts millions of years after Yucca had already diversified, although host-shifts and failure-to-diverge events have been common [15]. As seen in Epicephala clade Y, speciation in both Yucca and Tegeticula has largely been allopatric. Intriguingly, it is suggested [15] that Tegeticula may have rapidly shifted onto many previously existing Yucca species, and in doing so displaced an earlier pollinator lineage (potentially the extant genus Parategeticula) that had previously been associated with the entire Yucca radiation. A similar widespread, rapid host-shift occurred when Epicephala clade Z colonized southeastern Polynesia, and this colonization may have involved partial displacement of one pollinator lineage by another. Few studies have examined recent diversification of figs and fig wasps (but see [83,84]), but many find multiple pollinator species per fig species [22], which may be consistent with rapid host-shifts such as those observed here in Glochidion and Epicephala [28]. Consequently, yucca/yucca moth and fig/fig wasp evolutionary patterns appear broadly consistent with those seen here in Glochidion and Epicephala, suggesting that despite trends towards reciprocal specialization and coadaptation, patterns of interaction may be highly dynamic over short evolutionary time scales in these mutualisms as well. However, neither figs nor yuccas show evidence of hostshifts as widespread and as rapid as those reported here. Cophylogenetic patterns involving the four other reciprocally associated clades of Epicephala moths and their host leafflowers (in Phyllanthus and Breynia) [34] would be informative in comparison with this study.

We thank the following for permission to conduct this fieldwork: Délégation à la Recherche and Direction de l'Environnement (French Polynesia), National Research Council (Cook Islands), Department of Marine and Wildlife Resources (American Samoa), National Park Service (USA), the villages of Wainimakutu, Navai, Nadrau and Abaca (Fiji), and Sarawak Forestry Corporation (Malaysia). We thank J.-Y. Meyer (Phyllanthus hivaoaense, G. ramiflorum), M. Kato and S. Luo for specimens; J. Andrew and H. Forbes for import permit assistance; M. Kato for hosting DHH; J.-Y. Meyer, G. McCormack, N. Davies, A. Caginitoba, A. Raikabula, É. Brotherson, L. Chiou, E. Claridge, P. Erhel, C. Ewing, F. Fareea, K. Henry, C. Hetherington, P. Ili, P. Manu, E. and C. Pellé, E. Spotswood, K. Tagaloa, B. Tamani, R. Taputuarai, the late B. Tevehini, A. Tuara, M. Tuiwawa, T. Unuia, A. Yang, the Faraire family and UCB ESPM C107 students (2007, 2009) for field assistance; L. Atkinson, C. Guo, G. Bennett, J. Ledford, I. Ohshima, S. Schoville, B. Wessa, E. Newman, E. Paradis, R. Raimundo, L. Revell and Y. Wang for other assistance; M. Kato, J.-F. Butaud, J. Florence, P. Kirch, T. Kumata, P. O'Grady, T. Okamoto and W. Sykes for discussion; M. Kato, J.-Y. Meyer, P. O'Grady, O. Pellmyr, S. P. Quek and J. N. Thompson for manuscript comments; and E. Lyons and E. Newman for encouragement. This research was supported by grants from the NSF Graduate Research Fellowship Program, NSF EAPSI (OISE-1015284), Sigma Xi and Margaret Walker Fund to D.H.H.; Japan Society for the Promotion of Science to A.K. and D.H.H.; NSF (DEB-0451971) and Moore Foundation (Moorea Biocode) to R.G.G.; and the National Geographic Society to D.H.H. via Gump Station. We used computational resources from XSEDE (NSF OCI-1053575). This is contribution number 198 of the University of California, Berkeley Gump Research Station.

References

- 1. Ehrlich PR, Raven PH. 1964 Butterflies and plants: a study in coevolution. *Evolution* **18**, 586-608. (doi:10.2307/2406212)
- Vermeij GJ. 1994 The evolutionary interaction among species: selection, escalation, and coevolution. Annu. Rev. Ecol. Syst. 25, 219-236. (doi:10.1146/annurev.es.25.110194.001251)
- 3. Schluter D. 2000 The ecology of adaptive radiation. Oxford, UK: Oxford University Press.
- 4. Thompson JN. 2005 *The geographic mosaic* of coevolution. Chicago, IL: University of Chicago
- 5. Yoder JB, Nuismer SL. 2010 When does coevolution promote diversification? Am. Nat. 176, 802-817. (doi:10.1086/657048)
- 6. Thompson JN. 1994 *The coevolutionary process*. Chicago, IL: University of Chicago Press.
- Benkman CW, Holimon WC, Smith JW. 2001 The influence of a competitor on the geographic mosaic of coevolution between crossbills and lodgepole pine. *Evolution* **55**, 282 – 294.
- Thompson JN, Cunningham BM. 2002 Geographic structure and dynamics of coevolutionary selection. *Nature* **417**, 735 – 738. (doi:10.1038/nature00810)

- Brodie Jr ED, Ridenhour BJ, Brodie III ED. 2002 The evolutionary response of predators to dangerous prey: hotspots and coldspots in the geographic mosaic of coevolution between garter snakes and newts. Evolution **56**, 2067 – 2082.
- 10. Parchman TL, Benkman CW. 2002 Diversifying coevolution between crossbills and black spruce on Newfoundland. Evolution 56, 1663 – 1672.
- 11. Smith JW, Benkman CW. 2007 A coevolutionary arms race causes ecological speciation in crossbills. Am. Nat. 169, 455-465. (doi:10.1086/ 511961)
- 12. Godsoe W, Yoder JB, Smith Cl, Pellmyr O. 2008 Coevolution and divergence in the Joshua tree/yucca moth mutualism. Am. Nat. 171, 816-823. (doi:10. 1086/587757)
- 13. Godsoe W, Strand E, Smith CI, Yoder JB, Esque TC, Pellmyr O. 2009 Divergence in an obligate mutualism is not explained by divergent climatic requirements. *New Phytol.* **183**, 589-599. (doi:10. 1111/j.1469-8137.2009.02942.x)
- Kay KM, Sargent RD. 2009 The role of animal pollination in plant speciation: integrating ecology, geography, and genetics. Annu. Rev. Ecol. Evol. Syst.

- **40**, 637 656. (doi:10.1146/annurev.ecolsys.110308. 120310)
- 15. Althoff DM, Segraves KA, Smith CI, Leebens-Mack J, Pellmyr 0. 2012 Geographic isolation trumps coevolution as a driver of yucca and yucca moth diversification. Mol. Phylogenet. Evol. 62, 898 – 906. (doi:10.1016/j.ympev.2011.11.024)
- 16. Machado CA, Robbins N, Gilbert MTP, Herre EA. 2005 Critical review of host specificity and its coevolutionary implications in the fig/fig-wasp mutualism. Proc. Natl Acad. Sci. USA **102**, 6558 – 6565. (doi:10.1073/pnas. 0501840102)
- 17. Smith CI, Godsoe WKW, Tank S, Yoder JB, Pellmyr O. 2008 Distinguishing coevolution from covicariance in an obligate pollination mutualism: asynchronous divergence in Joshua tree and its pollinators. Evolution 62, 2676 - 2687. (doi:10.1111/ j.1558-5646.2008.00500.x)
- 18. Ricklefs RE. 2010 Evolutionary diversification, coevolution between populations and their antagonists, and the filling of niche space. Proc. *Natl Acad. Sci. USA* **107**, 1265 – 1272. (doi:10.1073/ pnas.0913626107)

- 19. Kiester AR, Lande R, Schemske DW. 1984 Models of coevolution and speciation in plants and their pollinators. Am. Nat. 124, 220-243. (doi:10.1086/
- 20. Anderson B, Johnson SD. 2007 The geographical mosaic of coevolution in a plant-pollinator mutualism. Evolution 62, 220-225. (doi:10.1111/j. 1558-5646.2007.00275.x)
- 21. Ramírez SR, Eltz T, Fujiwara MK, Gerlach G, Goldman-Huertas B, Tsutsui ND, Pierce NE. 2011 Asynchronous divergence in a specialized plantpollinator mutualism. Science 333, 1742-1746. (doi:10.1126/science.1209175)
- 22. Herre EA, Jandér KC, Machado CA. 2008 Evolutionary ecology of figs and their associates: recent progress and outstanding puzzles. Annu. Rev. Ecol. Evol. Syst. **39**, 439 – 458. (doi:10.1146/annurev.ecolsys.37. 091305.110232)
- 23. Pellmyr O. 2003 Yuccas, yucca moths, and coevolution: a review. Ann. Missouri Bot. Gard. 90, 30-55. (doi:10.2307/3298524)
- 24. Kawakita A. 2010 Evolution of obligate pollination mutualism in the tribe Phyllantheae. Pl. Sp. Biol. **25**, 3 – 19. (doi:10.1111/j.1442-1984.2009.00266.x)
- 25. Holland JN, Fleming TH. 1999 Mutualistic interactions between Upiga virescens (Pyralidae), a pollinating seed consumer, and Lophocereus schottii (Cactaceae). Ecology 80, 2074-2084.
- Kawakita A, Takimura A, Terachi T, Sota T, Kato M. 2004 Cospeciation analysis of an obligate pollination mutualism: have Glochidion trees (Euphorbiaceae) and pollinating Epicephala moths (Gracillariidae) diversified in parallel? Evolution 58, 2201-2214. (doi:10.1554/04-187)
- 27. Kawakita A, Okamoto T, Goto R, Kato M. 2010 Mutualism favours higher host-specificity than does antagonism in plant – herbivore interaction. Proc. R. Soc. B 277, 2765-2774. (doi:10.1098/rspb. 2010.0355)
- 28. Cook JM, Segar ST. 2010 Speciation in fig wasps. Ecol. Entomol. **35**, 54-66. (doi:10.1111/j.1365-2311.2009.01148.x)
- 29. Kato M, Takimura A, Kawakita A. 2003 An obligate pollination mutualism and reciprocal diversification in the tree genus Glochidion (Euphorbiaceae). Proc. Natl Acad. Sci. USA 100, 5264-5267. (doi:10.1073/ pnas.0837153100)
- 30. Kawakita A, Kato M. 2006 Assessment of the diversity and species specificity of the mutualistic association between Glochidion trees and Epicephala moths. Mol. Ecol. 15, 3567-3581. (doi:10.1111/j. 1365-294X.2006.03037.x)
- 31. Okamoto T, Kawakita A, Kato M. 2007 Interspecific variation of floral scent composition in Glochidion and its association with host-specific pollinating seed parasite (Epicephala). J. Chem. Ecol. 33, 1065-1081. (doi:10.1007/s10886-007-9287-0)
- 32. Govaerts R, Frodin DG, Radcliffe-Smith A. 2000 World checklist and bibliography of Euphorbiaceae, 3. London, UK: Royal Botanic Gardens, Kew.
- 33. Hembry DH, Okamoto T, Gillespie RG. 2012 Repeated colonization of remote islands by

- specialized mutualists. Biol. Lett. 8, 258-261. (doi:10.1098/rsbl.2011.0771)
- 34. Kawakita A, Kato M. 2009 Repeated independent evolution of obligate pollination mutualism in the Phyllantheae – Epicephala association. Proc. R. Soc. B **276**, 417 – 426. (doi:10.1098/rspb.2008.1226)
- 35. Florence J, Waldren S, Chepstow-Lusty AJ. 1995 The flora of the Pitcairn islands: a review. Biol. J. Linn. *Soc.* **56**, 79 – 119. (doi:10.1111/j.1095-8312.1995. tb01079.x)
- 36. Florence J. 1997 Flore de la Polynésie française, 1. Paris, France: Éditions de l'ORSTOM.
- 37. McCormack G. 2007 Cook Islands biodiversity database. Rarotonga: Cook Islands Natural Heritage Trust. See http://cookislands.bishopmuseum.org (version 2007.2).
- 38. Clouard V, Bonneville A. 2001 How many Pacific hotspots are fed by deep-mantle plumes? Geology 29, 695-698. (doi:10.1130/0091-7613(2001)029 < 0695:HMPHAF > 2.0.CO;2)
- 39. Clouard V, Bonneville A. 2005 Ages of seamounts, islands, and plateaus on the Pacific plate. In Plates, plumes, and paradigms, Special Paper 388 (eds GR Foulger, JH Natland, DC Presnall, DL Anderson), pp. 71 – 90. Boulder, CO: Geological Society of America.
- 40. Wagner WL, Lorence DH. 2011 A nomenclator of Pacific oceanic island Phyllanthus (Phyllanthaceae), including *Glochidion*. *PhytoKeys* **4**, 67 – 94. (doi:10. 3897/phytokeys.4.1581)
- 41. Meyer J-Y. 2004 Threat of invasive alien plants to native flora and forest vegetation of eastern Polynesia. *Pac. Sci.* **58**, 357 – 375. (doi:10.1353/psc. 2004.0032)
- 42. White TJ, Bruns T, Lee S, Taylor J. 1990 Amplification and direct sequencing of fungal ribosomal RNA genes for phylogenetics. In PCR protocols: a guide to methods and applications (eds MA Innis, DH Gelfand, JJ Sninsky, TJ White), pp. 315-322. San Diego, CA: Academic Press.
- 43. Downie SR, Katz-Downie DS. 1996 A molecular phylogeny of Apiaceae subfamily Apioideae: evidence from nuclear ribosomal DNA internal transcribed spacer sequences. Am. J. Bot. 83, 234-251. (doi:10.2307/2445943)
- 44. Folmer O, Black M, Hoeh W, Lutz R, Vrijenhoek R. 1994 DNA primers for amplification of mitochondrial cytochrome c oxidase subunit I from diverse metazoan invertebrates. Mol. Mar. Biol. Biotechnol. **3**, 294-297.
- 45. Edgar RC. 2004 MUSCLE: multiple sequence alignment with high accuracy and high throughput. Nucleic Acids Res. 32, 1792-1797. (doi:10.1093/ nar/gkh340)
- 46. Stamatakis A. 2006 RAxML-VI-HPC: maximum likelihood-based phylogenetic analyses with thousands of taxa and mixed models. Bioinformatics 22, 2688-2690. (doi:10.1093/bioinformatics/btl446)
- 47. Stamatakis A, Hoover P, Rougemont J. 2008 A fast bootstrapping algorithm for the RAxML webservers. Syst. Biol. 57, 758-771. (doi:10.1080/ 10635150802429642)
- Miller MA, Pfeiffer W, Schwartz T. 2010 Creating the CIPRES Science Gateway for inference of large

- phylogenetic trees. In Proc. of the Gateway Computing Environments Workshop (GCE), 14 November 2010, New Orleans, LA, pp. 1-8. New York, NY: Institute of Electrical and Electronics Engineers.
- 49. Ronquist F, Huelsenbeck JP. 2003 MRBAYES 3: Bayesian phylogenetic inference under mixed models. *Bioinformatics* **19**, 1572 – 1574. (doi:10. 1093/bioinformatics/btq180)
- 50. Drummond AJ, Suchard MA, Xie D, Rambaut A. 2012 Bayesian phylogenetics with BEAUti and the BEAST v. 1.7. Mol. Biol. Evol. 29, 1969-1973. (doi:10.1093/molbev/mss075)
- 51. Drummond AJ, Ho SYW, Phillips MJ, Rambaut A. 2006 Relaxed phylogenetics and dating with confidence. PLoS Biol. 4, e88. (doi:10.1371/journal. pbio.0040088)
- 52. Prasad M. 1994 Siwalik (Middle Miocene) leaf impressions from the foothills of the Himalavas. India. Tert. Res. 15, 53-90.
- 53. Antal JS, Prasad M. 1996 Some more leafimpressions from the Himalayan foot-hills of Darjeeling District, West Bengal, India. Palaeobotanist 43, 1-9.
- 54. Shimodaira H, Hasegawa M. 1999 Multiple comparisons of log-likelihoods with applications to phylogenetic inference. Mol. Biol. Evol. 16, 1114-1116. (doi:10.1093/oxfordjournals.molbev.a026201)
- 55. Schliep KP. 2011 phangorn: phylogenetic analysis in R. Bioinformatics 27, 592-593. (doi:10.1093/ bioinformatics/btq706)
- 56. R Core Team. 2012 R: a language and environment for statistical computing. Vienna, Austria: R Foundation for Statistical Computing. See http:// www.r-project.org.
- 57. Pagel M, Meade A, Barker D. 2004 Bayesian estimation of ancestral character states on phylogenies. Syst. Biol. 53, 673-684. (doi:10.1080/ 10635150490522232)
- 58. Legendre P, Desdevises Y, Balzin E. 2002 A statistical test for host - parasite coevolution. Syst. Biol. 51, 217-234. (doi:10.1080/10635150252899734)
- 59. Paradis E, Claude J, Strimmer K. 2004 APE: analyses of phylogenetics and evolution in R language. Bioinformatics 20, 289-290. (doi:10.1093/ bioinformatics/btg412)
- 60. Vári L. 1961 South African Lepidoptera, vol. 1, Lithocolletidae. Transvaal Museum Memoir 12,
- 61. Clarke JFG. 1986 Pyralidae and Microlepidoptera of the Marguesas Archipelago. Smithson Contr. Zool. **416**, 1–485. (doi:10.5479/si.00810282.416)
- 62. Garb JE, Gillespie RG. 2006 Island hopping across the central Pacific: mitochondrial DNA detects sequential colonization of the Austral Islands by crab spiders (Araneae: Thomisidae). J. Biogeogr. 33, 201-220. (doi:10.1111/j.1365-2699.2005.01398.x)
- 63. Cibois A, Beadell JS, Graves GR, Pasquet E, Slikas B, Sonsthagen SA, Thibault J-C, Fleischer RC. 2011 Charting the course of reed-warblers across the Pacific islands. J. Biogeogr. 38, 1963 – 1975. (doi:10. 1111/j.1365-2699.2011.02542.x)

- 64. Clark JR, Wagner WL, Roalson EH. 2009 Patterns of diversification and ancestral range reconstruction in the southeast Asian-Pacific angiosperm lineage Cyrtandra (Gesneriaceae). Mol. Phylogenet. Evol. 53, 982 – 994. (doi:10.1016/j.ympev.2009.09.002)
- 65. Harbaugh DT, Wagner WL, Allan GJ, Zimmer EA. 2009 The Hawaiian archipelago is a stepping stone for dispersal in the Pacific: an example from the plant genus Melicope (Rutaceae). J. Biogeogr. 36, 230 – 241. (doi:10.1111/j.1365-2699.2008.02008.x)
- 66. Guillou H, Gillot P-Y, Guille G. 1994 Âge (K-Ar) et position des îles Gambier dans l'alignement du point chaud de Pitcairn (Pacifique Sud). C. R. Acad. Sci. Paris II **318**, 635-641.
- 67. Harbaugh DT, Baldwin BG. 2007 Phylogeny and biogeography of the sandalwoods (Santalum, Santalaceae): repeated dispersals throughout the Pacific. Am. J. Bot. 94, 1028-1040. (doi:10.3732/ ajb.94.6.1028)
- 68. Butaud J-F. 2009 Les Gambier, un archipel à la végétation naturelle relictuelle et à la flore patrimoniale menacée. *Bull. Soc. Étud. Océan.* **315 – 316**, 99 – 140.
- 69. Knope ML, Morden CW, Funk VA, Fukami T. 2012 Area and the rapid radiation of Hawaiian Bidens (Asteraceae). J. Biogeogr. 39, 1206-1216. (doi:10. 1111/j.1365-2699.2012.02687.x)

- 70. Thompson JN, Rich KA. 2011 Range edges and the molecular divergence of Greya moth populations. J. Biogeogr. 38, 551-563. (doi:10.1111/j.1365-2699.2010.02421.x)
- 71. Whistler WA. 2009 Plants of the canoe people: an ethnobotanical voyage through Polynesia. Koloa, HI: National Tropical Botanical Garden.
- 72. Whistler WA. 1985 Traditional and herbal medicine in the Cook Islands. J. Ethnopharmacol. 13, 239-280. (doi:10.1016/0378-8741(85)90072-8)
- 73. Pétard P. 1986 Quelques plantes utiles de Polynésie française et raau Tahiti. Papeete, French Polynesia: Éditions Haere Po no Tahiti.
- 74. Davies HJ. 1851 A Tahitian and English dictionary. Tahiti: London Missionary Society.
- 75. Dordillon Rl. 1931 Grammaire et dictionnaire de la langue des îles Marquises. Paris, France: Institut d'ethnologie, Université de Paris.
- 76. Buse J. 1995 Cook Islands Maori dictionary. Avarua: Ministry of Education, Government of the Cook Islands.
- 77. Académie Tahitienne. 1999 Dictionnaire tahitien/ français. Papeete, French Polynesia: Académie Tahitienne.
- 78. Cruaud A et al. 2012 An extreme case of plant-insect codiversification: figs and fig-pollinating wasps. Syst. Biol. **61**, 1029-1047. (doi:10.1093/sysbio/sys068)

- 79. Won Y-J, Jones WJ, Vrijenhoek RC. 2008 Absence of cospeciation between deep-sea mytilids and their thiotrophic endosymbionts. J. Shellfish Res. 27, 129-138. (doi:10.2983/0730-8000(2008) 27[129:AOCBDM]2.0.C0;2)
- 80. Weiblen GD, Bush GL. 2002 Speciation in fig pollinators and parasites. Mol. Ecol. 11, 1573-1578. (doi:10.1046/j.1365-294X.2002.01529.x)
- 81. Page RDM (ed.) 2003 Tangled trees: phylogeny, cospeciation, and coevolution. Chicago, IL: University of Chicago Press.
- 82. Zhang J, Wang S, Li H, Hu B, Yang X, Wang Z. 2012 Diffuse coevolution between two Epicephala species (Gracillariidae) and two Breynia species (Phyllanthaceae). PLoS ONE 7, e41657. (doi:10. 1371/journal.pone.0041657)
- 83. Yokoyama J. 2003 Cospeciation of figs and figwasps: a case study of endemic species pairs in the Ogasawara Islands. Popul. Ecol. 45, 249-256. (doi:10.1007/s10144-003-0166-4)
- Kusumi J, Azuma H, Tzeng H-Y, Chou L-S, Peng Y-Q, Nakamura K, Su Z-H. 2012 Phylogenetic analyses suggest a hybrid origin of the figs (Moraceae: Ficus) that are endemic to the Ogasawara (Bonin) Islands, Japan. Mol. Phylogenet. Evol. 63, 168-179. (doi:10. 1016/j.ympev.2012.01.004)